


Kalstein A different accompaniment, at your service

LABORATORY LINES FLUOROMETER





All rights reserved ® KALSTEIN France S. A. S., Optimum Business Center 450 Rue Baden Powell, • 34000 Montpellier, France.



KAISTEN FRANCE S A S





OUR SERVICES

Benefits and Support

In Kalstein France, we take care of the full satisfaction of our customers, that is why we provide value-added services of the highest level based on our experience.



Online Inductions and Trainings

In any part of the world, receive your induction or training from our specialized team of engineers



Quick Response

Our work team is always available to response all your consults or questions, in order to support you in any situation.





#Letsgivemore 🤎

Thanks to your purchase, a donation will be made to a non-profit foundation that fights against breast cancer and helps most vulnerable communities.



Technical Support

Enjoy of personalized advice for the correct preventive and corrective maintenance of your equipment, thanks to Kalstein's manuals and articles, special catalogues and video tutorials.





Delivery Logistics

We take care of all the necessary logistics for the dispatch of your goods, whether is by sea, land or.air.



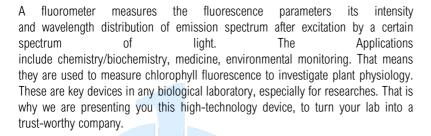
Kalstein Worldwide

With more than 25 years growing with our customers, Kalstein's multiformat and modern content, is now present in more than 10 countries and increasing.



Fluorometer

YR412



Fluorometer Instrument

YR412-A is your solution, because it is able to measure the absorbance of the whole ingredients (such as DNA, RNA, oligos and so on) of the sample at 260 nm, but be aware because that may make the read inaccurate. The fluorometer measures the fluorescence intensity of the fluorescent reagent, which combines with the target molecule to read the concentration of sample. Generally, the read is lower than Nano series products but is much more accurate.

The sensitivity of Nano series products are above 5 ng/ul, meanwhile the fluorometer is 0.5 pg/ul in measuring DNA concentration. It is important and necessary for most applications to read the lower and accurate concentration of the sample. Using the YR412-A fluorometer with the quantitation kit you can measure the sample concentration rapidly, sensitively and accurately.



The YR412-A is a dual-channel fluorometer and it provides high-sensitive fluorescent detection when quantifying nucleic acids and proteins. It is simple and low-cost. Some of the applications are when the sample is scarce and difficult in processing. If there is low quantity of DNA, RNA, or protein after extraction and if the sample is going to be used in expensive experiments such as qPCR, PCR cloning, transfection, the next generation sequencing, among others.

Fluorometer technical background

Our nano series Micro-Spectrophotometer measure the concentration and purity of the sample, because it is able to measure the absorbance of the whole ingredient (such as DNA, RNA, oligos and so on) of the sample at 260nm, that may make the read inaccuracy. While the fluorometer measure YR412-A Quantitation kit operation. the fluorescence intensity of the fluorescent reagent which combine with the target molecule to read the concentration of sample. Generally, the read is lower than Nano series products but much accuracy than it The sensitivity of Nano series products are above 5ng/ul, and while the fluorometer is 0.5pg/ul in measuring DNA concentration. It is important and 3. High sensitivity – Lowest DNA detection limit is 0.5pg/ul necessary for the most applications to read the lower and accuracy concentration of the sample. Using the YR412-A fluorometer with the quantitation kit can measure the sample concentration rapidly, sensitively and accurately

YR412-A Simple, easy to use and applications

The YR412-A is a dual-channel fluorometer, it provides high-sensitive fluorescent detection when quantifying nucleic acids and proteins, simple





and cost to operate

Applications:

- 1. The sample is scarce and difficult in processing
- 2. The low quantity of DNA, RNA, or protein after extraction
- 3. The sample will be used in the expensive experiments: qPCR, PCR cloning, transfection, the next generation sequencing and etc.

Two detection models of YR412-A

High sensitivity of dsDNA Quantitation Kit: 0.2--100ng. High sensitivity of ssDNA Quantitation Kit: 1--200ng. Broad range of dsDNA Quantitation Kit: 100--1600ng. Protein Quantitation Kit is researching.

- 1. Simple 4.3-inch touch screen, small and easy to use
- 2. Easy measurement within 3 sec for DNA, RNA, and protein
- 4. Two optical channels Equipped with two fluorescence channels for nucleic acid, protein quantitation in one detection
- 5. Linear Dynamic Range--Five orders of magnitude.
- 6. Opening system--You can match the instrument with the reagent you choose
- 7. It can save at most 1,000 data and output data by USB port
- 8. Adapter: 0.5ml gPCR tube adapter 0.2ml gPCR tube adapter



#Letsgivemore 💗

Thanks to your purchase, a donation will be made to a non-profit foundation that fights against breast cancer and helps most vulnerable communities.



All rights reserved @ KALSTEIN France S. A. S. Optimum Business Center 450 Rue Baden Powell

Tif: +33 467158849 / +33 680760710/ +33 663810023

KALSTEIN FRANCE, S.A. S.





Fluorometer

Model:	YR412	
Light source	LED	
Dynamic range	Five orders of magnitude	
Linear Dynamic Range	R > 0.995	
Detector	Photodiode	
Repeatability	<1.5%	
Stability	<1.5%	
Sensitivity	dsDNA: 0.5ng/ml	
Measurement speed	3s (Once)	
Dimension (W×D×H)mm	194×155×72.5 mm	
Weight (kg)	0.4Kg	

Channel	Excitation Filters	Normal kits	Applications
UV channel	365±20nm	Hoechst 33258, 4-MU EnZCheK Caspase	Nuclear acid quantification, Plant GUS reporter gene detection, Poptosis detection
Blue channel	460±20nm	PicoGreen®, oligreen,RiboGreen® GFP, Protein, Fluorescein, Quant-iT™	dsDNA, ssDNA, RNA quantification, GFP gene detection, Fluorescein detection, Protein detection
Green channel	525±20nm	Rhodamine, Cy3, RFP Vybrant Cytotoxicity	Rhodamine detection, Cy-3 fluorescence labeling detection, RFP gene detection, Cell activity poison detection
Red channel	625±10nm	Cy5, Quant-iT RNA	Cy-5 fluorescence labeling detection, RNA quantification



#Letsgivemore 💗

Thanks to your purchase, a donation will be made to a non-profit foundation that fights against breast cancer and helps most vulnerable communities.



All rights reserved (8) KALSTEIN France S. A. S., Optimum Business Center 450 Rue Baden Powell,

• 34000 Montpellier, France.

Tif: +33 467158849 / +33 680760710/ +33 663810023 https://kaistein.eu Kalstein France, S.A. S



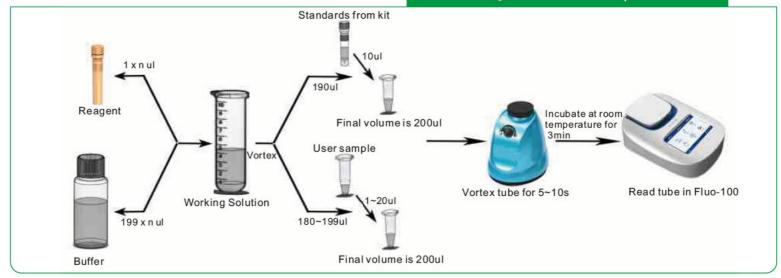


Fluorometer YR412



Code	Light	Excitation Filters	Emission Filters
YR412-A	UV	365±20nm	420-480nm (60nm)
	Blue	460±20nm	525-570nm (45nm)
YR412-B	Blue	460±20nm	525-570nm (45nm)
	Red	625±20nm	670-725nm (55nm)
YR412-C	Blue	460±20nm	525-570nm (45nm)
	Green	525±20nm	575-640nm (65nm)

YR412 Quantitation kit operation





#Letsgivemore 💗

Thanks to your purchase, a donation will be made to a non-profit foundation that fights against breast cancer and helps most vulnerable communities.



All rights reserved (8) KALSTEIN France S. A. S., Optimum Business Center 450 Rue Baden Powell,

• 34000 Montpellier, France. Tif: +33 467158849 / +33 680760710/ +33 663810023

https://kaistein.eu Kalstein France, S.A. S







#LETSGIVEMORE >

WITH THE ADCQUISITION OF A KALSTEIN EQUIPMENT

YOU MAKE A CONTRIBUTION TO:





https://onetreeplanted.org



Solidarité et coopération biomédicale

https://www.humatem.org/



https://www.maniapurefoundation.org/



ANY DOUBT? Contact us!

Articles Kalstein

(Social Networks and Official Websites)







Article of the week: How does the climate affect your microscope?

Read more on Kalstein's social medias or official websites





Article of the week: What is the importance of the laboratory refrigerator?

Read more on Kalstein's social medias or official websites https://kalstein.eu/articles



PARIS - FRANCE HEADQUARTER

2 Rue Jean Lantier 75001 Paris - France

Tlf: +33 (0) 01 78 95 87 89 **Cel:** +33 (0) 6 80 76 07 10 sales@kalstein.eu

https://kalstein.eu/ https://www.kalstein.fr/



(Youtube Channel and Official Websites)



Kalstein France - Jacinto Convit Foundation / Allianc...

23 views • 3 years ago



Kalstein's Microscopes

445 views • 1 week ago

